EWL LED Series

LED Economy Wall Light



EWL LED Series

SPECIFICATIONS

- Die Cast Aluminum Housing
- U-V-Resistant Polycarbonate Lens
- · Adjustable Range from Full-Cut Off to Forward Throw
- Bronze Powder Coat Finish, Optional Custom Color
- CRI LED Aluminum Substrate Board
- Universal Volt LED Driver 120-277V
- 3K, 4K or 5K LED Color Options
- Heavy Duty, Spring Loaded Hinge provides Vertical Adjustability of the Luminaire Housing up to 65°
- Optional Photocell

APPLICATIONS

- General Area, Facade Lighting, Entry Lighting
- Platforms, Walkways, Parking, Tunnels
- Schools and Universities
- Commericial, Warehouse, Industrial Facilities

ELECTRICAL

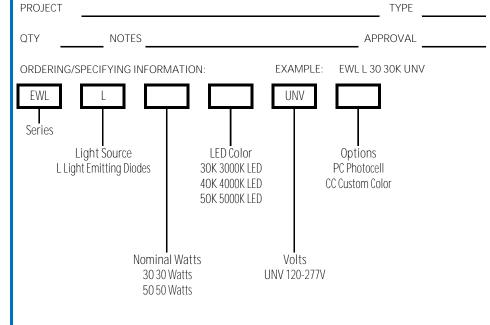
- 120-277V; 50/60Hz
- 30 Watts; 3,298 Lumens
- 50 Watts; 5,287 Lumens

INSTALLATION

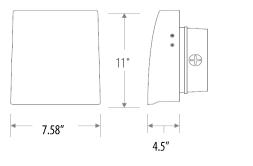
• Mounts Over Recessed Box or with Surface Conduit

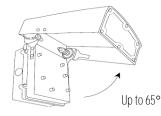
CERTIFICATIONS/LISTINGS

- UL Listed
- IP65
- Listed for Wet Locations



SPECIFICATIONS





OPTIONS/ACCESSORIES



